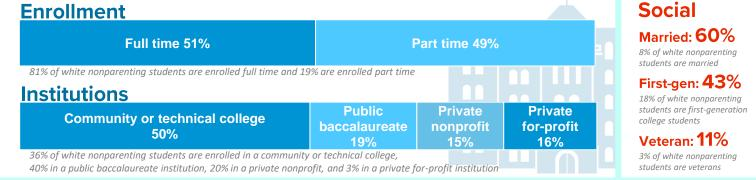
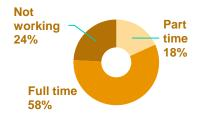
White Undergraduate **Student Parents**

This summary profiles white undergraduate college students with dependent children across the United States who were enrolled in the 2019–20 academic year.





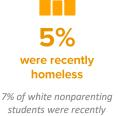
Employment and Economic Well-Being While Enrolled



22% of white nonparenting students are not working, 37% are working part time, and 41% are working full time



12% of white nonparenting students could not come up with \$500



students were recently homeless



17% of white nonparenting students are food insecure



6% of white nonparenting students participate in the Supplemental Nutrition Assistance Program (SNAP)



For more information and to pull similar statistics, explore the National Postsecondary Student Aid Study: 2020 Undergraduate Students in the National Center for Education Statistics' DataLab tool at https://nces.ed.gov/datalab.

Note: Data collection was interrupted by COVID-19 shutdowns, so parenting students might be underrepresented in this data source. Dependent children may be up to age 25. Enrollment intensity represents fall enrollment among those enrolled in the fall term. College types are recategorized using a detailed sector variable. Values may not sum to 100 because of rounding. An asterisk (*) indicates that an estimate is imprecise because of large standard errors.

THERESA ANDERSON (URBAN INSTITUTE), SHERON GITTENS (STAR FELLOW), AND KATE WESTABY (URBAN INSTITUTE) STUDENT-PARENT ACTION THROUGH RESEARCH KNOWLEDGE (SPARK) COLLABORATIVE | STUDENTPARENTACTION.ORG SEPTEMBER 2024